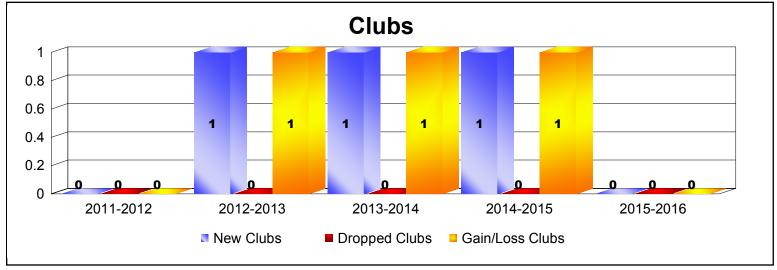
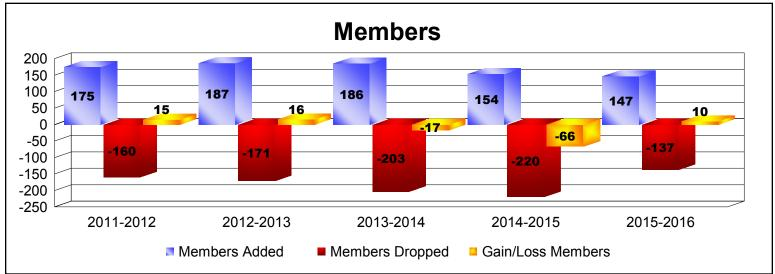
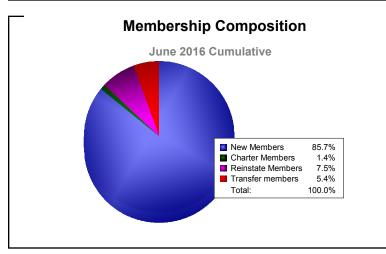
District A 15

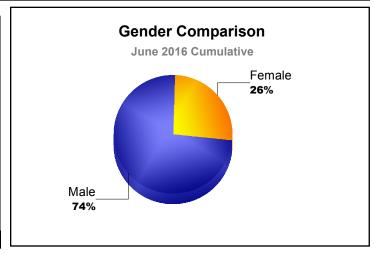
As of June 2016 Cumulative

Year	New Clubs	Dropped Clubs	Gain/ Loss Clubs	New Members	Charter Members	Reinstate Members	Transfer Members	Total Member Added	Total Members Dropped	Gain/ Loss Members
2011-2012	0	0	0	157	0	4	14	175	-160	15
2012-2013	1	0	1	160	20	4	3	187	-171	16
2013-2014	1	0	1	130	36	5	15	186	-203	-17
2014-2015	1	0	1	101	33	6	14	154	-220	-66
2015-2016	0	0	0	126	2	11	8	147	-137	10
Average	1	0	1	135	18	6	11	170	-178	-8









MBR0065 Page 1 of 1 9/15/2016 10:41:54AM